

Allianz Global Artificial Intelligence - AT - EUR

Fund for international equities from the "artificial intelligence" area

Investors should note that, relative to the expectations of the Autorité des Marchés Financiers, this fund presents disproportionate communication on the consideration of non-financial criteria in its management.

Investment Objective

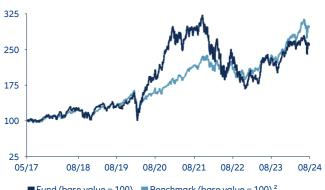
The fund invests a minimum of 70% of assets in the shares of international companies that have at least some operations or relations in the area of "artificial intelligence" (intelligence exhibited by machines). Its investment objective is to attain long-term capital growth.



Fund Manager Sebastian Thomas (since 03/31/2017)

Performance

Since Inception 1



■ Fund (base value = 100) ■ Benchmark (base value = 100)²

Annual Performance (%) 1

	Fund	Benchmark ²
05/02/2017 - 08/31/2017	1.14	-0.51
08/31/2017 - 08/31/2018	24.89	24.12
08/31/2018 - 08/31/2019	3.80	7.92
08/31/2019 - 08/31/2020	52.86	23.68
08/31/2020 - 08/31/2021	47.99	31.68
08/31/2021 - 08/31/2022	-22.84	-3.66
08/31/2022 - 08/31/2023	-0.57	12.80
08/31/2023 - 08/31/2024	14.07	27.30

Performance History (%) 1

	YTD	1M	3M	6M	1Y	3Y	3Y p.a.	5Y	5Y p.a.	S. Inc.	S. Inc. p.a.	2019	2020	2021	2022	2023
Fund	5.56	-0.18	-1.00	-0.10	14.07	-12.49	-4.35	97.97	14.64	159.56	13.89	31.38	83.60	16.98	-42.17	43.63
Benchmark ²	19.95	-0.29	5.28	9.16	27.30	38.33	11.42	125.28	17.64	200.19	16.17	39.29	18.76	33.63	-19.80	32.51

Past performance does not predict future returns.

Key Information

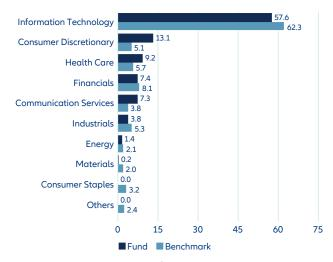
ISIN / German security no.	LU1548497699 / A2D KAU
Bloomberg Ticker / Reuters Ticker	ALGLAAT LX / ALLIANZGI01
Benchmark ²	50% MSCI AC World (ACWI) Total Return Net + 50% MSCI World Information Technology Total Return Net (in EUR)
EU SFDR Category ³	Article 8
Management company	Allianz Global Investors GmbH, Luxembourg
Investment manager	Voya Investment Management Co. LLC
Custodian bank	State Street Bank International GmbH - Luxembourg branch
Launch date	05/02/2017
Net assets	6,797.92 mn. EUR
Share class volume	614.17 mn. EUR
Financial year end	9/30/
Accumulation on 12/31/2017	0.00 EUR
Registered for sale in	AE, AT, BE, BG, BH, BW, CH, CY, CZ, DE, DK, ES, FI, FR, GB, GR, HK, HR, HU, IT, KR, LU, MO, NL, NO, PT, SE, SG, SK
Number of Holdings	64

Risk/ Return Ratios

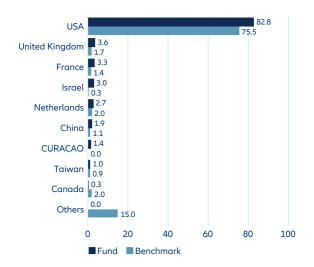
	3 Years	5 Years
Alpha (%)	-15.77	-3.00
Beta	1.19	1.17
Coefficient of correlation	0.77	0.77
Information ratio	-0.92	-0.18
Sharpe ratio ⁴	-0.24	0.52
Treynor ratio	-5.39	11.62
Tracking error (%)	17.14	17.07
Volatility (%) ⁵	26.57	26.23
Dividend yield (%) ⁶	0.63	3

Portfolio Structure 7

Sector Breakdown (%)



Country/Location Breakdown (%) $^\circ$



Fee Structure

Front-end load (%) 10	5.00
All-in fee in % p.a. 10	2.05
TER (%) 11	2.10

Top 10 Holdings (%) 8

Total	36.57
PALO ALTO NETWORKS INC	2.68
MONDAY.COM LTD	2.86
ELASTIC NV	3.02
MORGAN STANLEY	3.04
META PLATFORMS INC-CLASS A	3.09
ASTRAZENECA PLC-SPONS ADR	3.48
FIRST SOLAR INC	3.67
BROADCOM INC	4.27
TESLA INC	4.43
NVIDIA CORP	6.03

Opportunities

- + High return potential of stocks in the long run
- + Investments specifically in the artificial intelligence area
- + Currency gains possible
- + Broad diversification across numerous securities
- Possible extra returns through single security analysis and active management

Risks

- High volatility of stocks, losses possible. The volatility of fund unit prices may be strongly increased.
- Underperformance of the investment theme possible
- Currency losses possible
- Limited participation in the yield potential of single securities
- Success of single security analysis and active management not guaranteed

FOR FUND DISTRIBUTORS AND PROFESSIONAL INVESTORS ONLY

- 1) Calculated at the net asset value, excl. front-end load, distributions reinvested. Calculation according to method as defined by BVI, the German Fund Companies Association. Any front-end loads reduce the capital employed and the performance.
- 2) Benchmark history: until 31/12/2017 MSCI World Information Technology Total Return Net (in EUR)
- 3) This fund has been classified as an Article 8 under SFDR: EU Sustainable Finance Disclosure Regulation. Information accurate at time of publishing. Investors should take into account all the characteristics and/ or objectives of the fund as described in its prospectus and Key Investor Document (regulatory.allianzgi.com).
- 4) The Sharpe ratio states the relationship between the return generated by the fund and the investment risk. The fund's excess return versus the risk-free market rate is compared to volatility. Negative values are not meaningful.
- 5) Volatility measures the fluctuation range of the fund's performance over a specified period of time.
- 6) The dividend yield corresponds to the expected dividend divided by the current price of the share, expressed as a percentage. (eDiv/share price) where: eDiv = product of the last dividend payment and the number of expected dividend payments per year (e.g. the expected dividend for a share with quarterly dividend payment corresponds to the dividend for the last quarter times four). The dividend yield depends both on the amount of the dividend and the current price of the share. Both these key variables may be subject to constant change. The dividend yield is only a snapshot based on the current amount of the dividend and the current share price; as a result, it is not suitable as an indicator of the future performance of an equity fund.
- 7) This is for guidance only and not indicative of future allocation
- 8) Securities mentioned in this document are for illustrative purposes only and do not constitute a recommendation or solicitation to buy or sell any particular security. These securities will not necessarily be comprised in the portfolio by the time this document is disclosed or at any other subsequent date.
- 9) Weightings based on Country-of-Domicile.
- 10) If the acquisition of Fund units is subject to a sales charge, up to 100% of such sales charge may be collected by the distributor; the exact amount shall be mentioned by the distributor as part of the investment advisory process. This also applies to any payment by the Management Company of an ongoing distribution fee from the all-in fee to the distributor. The all-in fee includes the expenses previously called management, administration and distribution fees.
- 11) TER generally: Total cost (except transaction costs) charged to the fund during the last financial year. TER for funds-of-funds: The costs incurred by the fund itself (except transaction costs). Since the fund held other investment units ("target funds") in the reporting period, further costs, charges and fees may have been incurred at the level of the target fund.

Disclaime

Investing involves risk. The value of an investment and the income from it may fall as well as rise and investors might not get back the full amount invested. Allianz Global Artificial Intelligence is a sub-fund of Allianz Global Investors Fund SICAV, an open-ended investment company with variable share capital organised under the laws of Luxembourg. The value of the units/shares which belong to the Unit/Share Classes of the Sub-Fund that are not denominated in the base currency may be subject to a strongly increased volatility. The valatility of other Unit/Share Classes may be different. Past performance does not predict future returns. If the currency in which the past performance is displayed differs from the currency of the country in which the investor resides, then the investor should be aware that due to the exchange rate fluctuations the performance shown may be higher or lower if converted into the investor's local currency. This is for information only and not to be construed as a solicitation or an invitation to make an offer, to conclude a contract, or to buy or sell any securities. The products or securities described herein may not be available for sale in all jurisdictions or to certain categories of investors. This is for distribution only as permitted by applicable law and in particular not available to residents and/or nationals of the USA. The investment opportunities described herein do not take into account the specific investment objectives, financial situation, knowledge, experience or specific needs of any particular person and are not guaranteed. The Management Company may decide to terminate the arrangements made for the marketing of its collective investment undertakings in accordance with applicable de-notification regulation. The views and opinions expressed herein, which are subject to change without notice, are those of the issuer companies at the time of publication. The data used is derived from various sources, and assumed to be correct and reliable at the time of publication.