This is a marketing communication. Please refer to the prospectus of the Fund and to the Key Information Document before making any final investment decisions.

# Allianz Global Water - AT - EUR

# Fund for international equities focusing in the water area

Investors should note that, relative to the expectations of the Autorité des Marchés Financiers, this fund presents disproportionate communication on the consideration of non-financial criteria in its management.

# Investment Objective

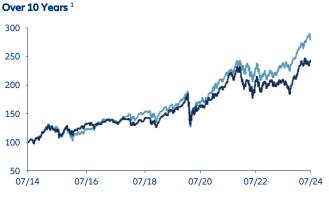
The fund follows a strategy which is aligned with the Sustainable Development Goals ("SDGs") of the United Nations. As such, fund management focuses on companies providing solutions that create positive environmental and social outcomes via their contribution to one or more of the SDGs with simultaneous application of certain minimum exclusion criteria for direct investments. The fund invests in the global equity markets with a strong focus on companies that are substantially engaged in the area of water resource management or improvement of the supply, efficiency or quality of water. The fund's investment objective is to attain capital growth over the long term.



# Fund Manager

Andreas Fruschki (since 08/29/2018)

# Performance



Fund (base value = 100) Benchmark (base value = 100)

#### Annual Performance (%)<sup>1</sup>

	Fund	Benchmark
07/31/2014 - 07/31/2015	20.41	24.53
07/31/2015 - 07/31/2016	9.84	-1.64
07/31/2016 - 07/31/2017	0.64	11.03
07/31/2017 - 07/31/2018	6.83	11.81
07/31/2018 - 07/31/2019	9.06	8.19
07/31/2019 - 07/31/2020	4.24	0.93
07/31/2020 - 07/31/2021	30.72	32.81
07/31/2021 - 07/31/2022	-1.46	4.10
07/31/2022 - 07/31/2023	0.18	4.42
07/31/2023 - 07/31/2024	17.43	19.23

# Performance History (%)<sup>1</sup>

	YTD	1M	ЗМ	6M	1Y	3Y	3Y p.a.	5Y	5Y p.a.	10Y	10Y p.a.	S. Inc.	S. Inc. p.a.	2019	2020	2021	2022	2023
Fund	13.32	3.15	2.68	12.34	17.43	15.94	5.05	57.97	9.58	144.99	9.37	294.61	8.96	33.78	3.25	32.95	-15.86	5 10.41
Benchmark	15.45	0.64	6.81	12.87	19.23	29.61	9.03	73.74	11.68	185.84	11.07	365.73	10.09	28.93	6.65	27.54	-13.01	l 18.06

Past performance does not predict future returns.

#### **Key Information**

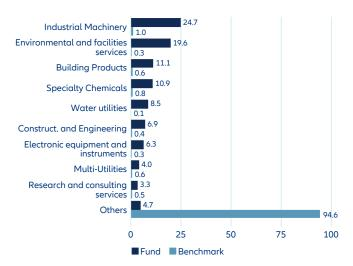
LU1890834598 / A2N 6XN				
ALZGATE LX / ALLIANZGI01				
MSCI AC World (ACWI) Total Return Net (in EUR)				
Article 8				
Allianz Global Investors GmbH, Luxembourg				
Allianz Global Investors GmbH				
State Street Bank International GmbH - Luxembourg branch				
10/24/2018				
1,089.57 mn. EUR				
52.02 mn. EUR				
9/30/				
AT, BE, BW, CH, DE, DK, ES, FI, FR, GB, GR, HK, HR, IT, LU, MO, NL, NO, PT, SE, SG				
31				

# **Risk/ Return Ratios**

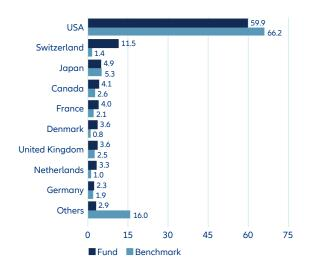
	3 Years	5 Years
Alpha (%)	-3.98	-2.11
Beta	1.17	0.91
Coefficient of correlation	0.87	0.82
Information ratio	-0.44	-0.22
Sharpe ratio <sup>3</sup>	0.17	0.53
Treynor ratio	2.63	9.46
Tracking error (%)	9.12	9.45
Volatility (%) <sup>4</sup>	17.85	16.22
Dividend yield (%) <sup>5</sup>	1.3	6

# Portfolio Structure <sup>6</sup>

# Sector Breakdown (%)



#### Country/Location Breakdown (%)



# Fee Structure

Front-end load (%) <sup>7</sup>	5.00
All-in fee in % p.a. <sup>7</sup>	currently 2.05 (max. 2.35)
TER (%) <sup>8</sup>	2.10

# Top 10 Holdings (%)

Total	42.72
VEOLIA ENVIRONNEMENT	3.87
XYLEM INC	3.96
VERALTO CORP	3.97
STANTEC INC	3.98
FRANKLIN ELECTRIC CO INC	4.30
REPUBLIC SERVICES INC	4.41
ECOLAB INC	4.42
AMERICAN WATER WORKS CO INC	4.49
TETRA TECH INC	4.60
GEBERIT AG-REG	4.72

# **Opportunities**

- + High return potential of stocks in the long run
- + Investments specifically in the water area
- + Broad diversification across numerous securities
- Possible extra returns through single security analysis and active management
- Potential currency gains with share classes not hedged against investor currency

#### Risks

- High volatility of stocks, losses possible. The volatility of fund unit prices may be strongly increased.
- Underperformance of the investment theme possible
- Limited participation in the yield potential of single securities
- Success of single security analysis and active management not guaranteed
- Potential currency losses with share classes not hedged against investor currency

#### FOR FUND DISTRIBUTORS AND PROFESSIONAL INVESTORS ONLY

- 1) Calculated at the net asset value, excl. front-end load, distributions reinvested. Calculation according to method as defined by BVI, the German Fund Companies Association. Any front-end loads reduce the capital employed and the performance.
- 2) This fund has been classified as an Article 8 under SFDR: EU Sustainable Finance Disclosure Regulation. Information accurate at time of publishing. Investors should take into account all the characteristics and/ or objectives of the fund as described in its prospectus and Key Investor Document (regulatory.allianzgi.com).
- The Sharpe ratio states the relationship between the return generated by the fund and the investment risk. The fund's excess return versus the risk-free market rate is compared to volatility. Negative values are not meaningful.
- 4) Volatility measures the fluctuation range of the fund's performance over a specified period of time.
- 5) The dividend yield corresponds to the expected dividend divided by the current price of the share, expressed as a percentage. (eDiv/share price) where: eDiv = product of the last dividend payment and the number of expected dividend payments per year (e.g. the expected dividend for a share with quarterly dividend payment corresponds to the dividend for the last quarter times four). The dividend percentage both on the amount of the dividend and the current price of the share. Both these key variables may be subject to constant change. The dividend yield is only a snapshot based on the current amount of the dividend and the current share price; as a result, it is not suitable as an indicator of the future performance of an equity fund.
- 6) This is for guidance only and not indicative of future allocation.
- 7) If the acquisition of Fund units is subject to a sales charge, up to 100% of such sales charge may be collected by the distributor; the exact amount shall be mentioned by the distributor as part of the investment advisory process. This also applies to any payment by the Management Company of an ongoing distribution fee from the all-in fee to the distributor. The all-in fee includes the expenses previously called management, administration and distribution fees.
- 8) TER generally: Total cost (except transaction costs) charged to the fund during the last financial year. TER for funds-of-funds: The costs incurred by the fund itself (except transaction costs). Since the fund held other investment units ("target funds") in the reporting period, further costs, charges and fees may have been incurred at the level of the target fund.

#### Disclaimer

Investing involves risk. The value of an investment and the income from it may fall as well as rise and investors might not get back the full amount invested. Allianz Global Water is a sub-fund of Allianz Global Investors Fund SICAV, an open-ended investment company with variable share capital organised under the laws of Luxembourg. The value of the units/shares which belong to the Unit/Share Classes of the Sub-Fund that are not denominated in the bacs currency may be subject to a strongly increased volatility. The volatility of other Unit/Share Classes may be different. Past performance does not predict future returns. If the currency in which the past performance is displayed differes from the currency of the country in which the investor slocal currency. This is for information only and not to be construed as a solicitation or an invitation to make an offer, to conclude a contract, or to buy or sell any securities. The products or securities described herein may not be available for sale in all jurisdictions or to certain categories of investors. This is for distribution only as permitted by applicable law and in particular not available to residents and/or nationals of the USA. The investment opportunities described herein to not take sinto account the specific investment objectives, financial situation, knowledge, experience or specific needs of any particular person and are not guaranteed. The Management Company may decide to terminate the arrangements made for the marketing of its collective investment undertakings in accordance with applicable de-notification. The data used is derived from various sources, and assumed to be correct and reliable at the time of publication. The coalitions of any underlying offer or contract that may have been, or will be, made or concluded, shall prevail. For a free copy of the sales prospectus, incorporation documents, daily fund prices, key investor information, latest annual and semi-annual financial reports, contact the management company will inited liability, incorp